



FABRIC Asia

House Rules



Agenda of introductory workshop

24th June 2021, **Time:** 10:00 AM - 12:30 AM

Time	Agenda	Facilitation by		
10:00 AM - 10:15 AM	10:00 AM - 10:15 AM Welcome and introduction of trainers and participants			
10:15 AM - 10:30 AM	Introduction to FABRIC programme and context of the master training program	Kamran Kashif, GIZ		
10:30 AM - 11:00 AM	Presentation of on the master trainer program on chemical Management, including course objectives, course outline, course completion requirements and training modus and timelines	Arjmand		
11:00 AM - 11:10 AM	Clarification of participants' expectations and questions regarding the training course	adelphi / Espire experts and GIZ		
	05 Min Break			
11:15 AM - 11:45 AM	Introduction of the GIZ e-learning platform (atingi) How to access and use the learning platform How to enrol to the CM self-learning program How to use the features of the CM self-learning program	Dr. Benjamin Hoehne, evoltas		
11:45 AM - 12:15 AM	Introduction of to GIZ self-learning program on Chemical Management Overview of content of the CM self-learning course How to complete the self-learning course How to access technical support Complete registration and enrolment into the self-learning course	Dr. Benjamin Hoehne and Dr. Jürgen Hannak		
12:15 am - 12:30 AM	Clarification of logistical arrangements How to contact and interact with the master trainers Outlook: Proposed date and time of interim facilitation workshop Clarification of other participants' issues	adelphi / Espire experts		
12:25 AM - 12:30 AM	Closing of workshop	Mudassar Adil, GIZ		

Welcome and introduction

Purpose of today's session

- 1. Familiarise with course objectives
- 2. Understand course structure and course completion requirements
- 3. Relate to timeline
- 4. Familiarise with training modus and materials used
- 5. Learn how to use and integrate the GIZ atingi e-learning platform
- 6. Register as trainer with the a-tingi platform
- 7. Clarify course logistics
- 8. Agree on next steps

I. Context of trainer programme

FABRIC - Objective and fields of work

Supporting the textile and garment industry in Asia with its transformation towards a socially, economically and ecologically sustainable production.



Regional dialogue and knowledge transfer



Cooperation with the private sector



Social and labour standards



Gender equality at the workplace



Resource and environmental management

Focus of implementation





Role of FABRIC: bundling and distributing knowledge about sustainable business practices across the region. Thinktank function.









Levels of collaboration

FABRIC cooperates with ...

Governments

to strengthen their ability to set legal frameworks and ensure compliance

industry

to improve capacities for sustainable production and growth

employees and trade unions

to enable them to know their rights and represent interests of the workers

civil society

to support its efforts in ensuring good jobs and an intact environment

international buyers

to foster cooperation between international brands and their suppliers.











Focus topics of FABRIC for environmental improvement

Chemical Management

- Capacity Building on procurement, storage, handling of chemicals.
- Improve the usage of chemicals by implementing required MRSL.
- Increase the efficiency by appropriate use of chemicals.
- Resource efficiency by recycling of chemicals.

Water

- Reduce water consumption by implementing production integrated inhouse measures.
- Recycling and reuse of process water.
- Improve end-of-pipe treatment to comply with international standards and brands requirements (e.g. ZDHC).

Climate (Energy)

- Reduce GHG emissions.
- Implement energy managements systems to enhance the energy efficiency.
- Use renewable energy sources, e.g. photovoltaic, solar power, bio-based fuels







Programme objective & indicators

Socially, environmentally and economically sustainable approaches, being based on regional lessons learnt, are implemented by the Asian textile and garment industry.

For 100,000 employees of whom 70% are women, working conditions have improved in one of the following categories: a) access to legal advice, b) information on labour standards (including wages) and occupational health and safety, c) improvements in occupational safety (including the journey to work, COVID-19 Prevention), d) Protection against harmful chemicals, e) Access to information and advice on the prevention of COVID-19.

6 services (advice, information, training to improve working and living conditions) for women garment workers, newly introduced or adapted based on regional experience, are in demand by the target group.

At annual network meetings of producer associations, joint positions on relevant sustainability issues are discussed and at each meeting a joint measure for improving the sustainability in the textile and clothing sector in Asia is approved.

100 companies in the region have achieved a 10% improvement in scoring systems for sustainable management of water, energy or chemicals.

The applicability of newly imparted knowledge content or consulting services for the improvement of ecological sustainability in the textile and clothing sector by intermediaries (e.g. universities or providers of consulting services for companies) was confirmed by 80% of the surveyed users (public or private actors) by naming practical examples.

Programme objective & indicators

Socially, environmentally and economically sustainable approaches, being based on regional lessons learnt, are implemented by the Asian textile and garment industry.

For 100,000 employees of whom 70% are women, working conditions have improved in one of the following categories: a) access to legal advice, b) information on labour standards (including wages) and occupational health and safety, c) improvements in occupational safety (including the journey to work, COVID-19 Prevention), d) Protection against harmful chemicals, e) Access to information and advice on the prevention of COVID-19.

6 services (advice, information, training to improve working and living conditions) for women garment workers, newly introduced or adapted based on regional experience, are in demand by the target group.

At annual network meetings of producer associations, joint positions on relevant sustainability issues are discussed and at each meeting a joint measure for improving the sustainability in the textile and clothing sector in Asia is approved.

100 companies in the region have achieved a 10% improvement in scoring systems for sustainable management of water, energy or chemicals.

Focus on Chemical Management!!!

The applicability of newly imparted knowledge content or consulting services for the improvement of ecological sustainability in the textile and clothing sector by intermediaries (e.g. universities or providers of consulting services for companies) was confirmed by 80% of the surveyed users (public or private actors) by naming practical examples.

II. Course objectives, structure and timeline

Course objectives

At the end of this training, the participants will be able to...

- 1. Enhance their own knowledge and skills on chemical management
- 2. Relate to the ZDHC and other chemical management requirements and materials when engaging with textile factories in Pakistan
- 3. Integrate self-learning training into their face-to-face and virtual engagement with factory change management teams
- 4. Guide factory change management teams in effectively assessing their chemical management performance, identifying as well as plan for improvements
- 5. Enhance chemical management knowledge and skills of factory change management teams
- 6. Support factory change management teams in anchoring and rolling out in-house chemical management training
- 7. Taking the next steps towards qualifying as ZDHC certified trainers

Structure and timeline overview

Course Element	Step	Timeline	Mode
One half-day introductory workshop on the master trainer program	T1	24.06.2021	Virtual
e-learning course on chemical management (part 1)	T2	05.07.2021	Internet-based, self-learning (about 10 hours)
One half-day interim facilitation workshop to facilitate completion of eLearning course	Т3	07.07.2021	Virtual
e-learning course on chemical management (part 2)	T4	15.07.2021	Internet-based, self-learning (about 10 hours)
Reflection workshop	T5	27.07.2021	Virtual
One 1 or 2-day (TBD) workshop on ZDHC requirements	Т6	28.07.2021 – 29.07.2021	Virtual
One 1-day workshop on didactical and facilitation skills	Т7	05.08.2021	Virtual
Practical factory level application, including two half-day training sessions for preparation and implementation of factory level support factory visits for providing CM training and guidance with coaching support from FABRIC long Term Expert (LTE) as well as Short Term Expert (STE)	A1 – A5	After 05 August till 31st December 2021	As part of the factory level application, each participant is required to conduct training to personnel of a textile factory and support the factory team in planning and implement measure for improving CM conditions and practices.
One 1-day closing workshop	Т8	13.01.2022	Face-to-face or virtual, depending upon prevalent Covid Situation

Step	Title	Purpose	Duration	Mode	Remarks
T1	Introductory workshop	 To understand context, overall course outline, structure, timeline and course completion requirements To get access and learn how to navigate the atingi platform and CM self-learning course To relate to concept and structure of the self-learning program To familiarise with reference materials used To clarify course logistic issues 	1⁄₂ day	Virtual/ blended	eLearning Toolkit on Chemical Management

Step	Title	Purpose	Duration	Mode	Remarks
T2	CM self-learning – part 1	 To familiarise with the chemical management reference materials (i.e. REMC toolkit and CM self-learning program) To revive/upgrade one s knowledge on chemical management issues 	2 weeks	Self- learning	At least: • Review REMC toolkit • Complete self-learning modules 1 - 6

Step	Title	Purpose	Duration	Mode	Remarks
Т3	Interim workshop 1	 To reflect and clarify on structure and content issues of available reference materials To explore about possible ways of integrating the CM self- learning 	1/2 Day After 14 Days 08 July 2021	Virtual	Based on the Questions posted in the Atingi Forum

Step	Title	Purpose	Duration	Mode	Remarks
T4	CM self-learning – part 2	 To familiarise with the chemical management reference materials (i.e. REMC toolkit and CM self-learning program) To revive/upgrade one's knowledge on chemical management issues 	2 weeks	Self- learning	Complete self-learning modules 7 – 11 Deadline:15 July 2021

Step	Title	Purpose	Duration	Mode	Remarks
Т5	Interim workshop 2	 To reflect and clarify on structure and content issues of available reference materials To explore about possible ways of integrating the CM self-learning 	½ Day 27 July 2021	Virtual/ blended	Back-to-back with T6

Step	Title	Purpose	Duration	Mode	Remarks
Т6	Workshop on ZDHC requirements under the Scope of Chemical Management	 To familiarise ZDHC requirements To linking existing knowledge of chemical management To exchange experience with ZDHC implementation 	1 or 2 days 28/&29 July 2021	Virtual	ZDHC Technical Industry Guide, ZDHC CMS, Inputs from ZDHC representative(s)

Step	Title	Purpose	Duration	Mode	Remarks
T7	workshop on didactical and facilitation skills To improve effectiveness of Training and Advisory Services	 To review skills for conducting training needs assessment To integrate REMC and self-learning materials To fine-tune training delivery and advisory skills in line with approach and ZDHC expectations To prepare for factory application 	1 day (05 August 2021)	Virtual	

Step	Title	Purpose	Duration	Mode	Remarks
A1	Factory Level Application (Training)	 To gain practical experience in conducting one-to-one or group training on chemical management and ZDHC in factories To gain practical experience in assisting factories in conducting self-assessment, gap analysis and preparing factory action plans 	August 2021	On-site On-site	Support provided through on and off-site coaching and mentoring support from Experts

Step	Title	Purpose	Duration	Mode	Remarks
A2	Interim review meeting 1 of factory application	 To reflect on and exchange experience on conducting factory level training To clarify/fine-tune factory engagement and training delivery at factory level To prepare for supporting factories in implementation process 	1/2 days (August)	Virtual/ blended Or face- to-face	Training Feedback Factory reports on CM Preliminary factory action plans

Step	Title	Purpose	Duration	Mode	Remarks
A3	Factory Level Application (Training)	To gain practical experience in guiding factory teams in • fine-tuning action plans and defining performance indicators • implementing improvement measures in line with the factory action plans • Reviewing and recording progress • Carrying out roll-over planning	Septembe r 2021 till December 2021	On-site	Support provided through on and off-site coaching and mentoring support from master trainers Additional short-term expert support for guidance on technical issues

Step	Title	Purpose	Duration	Mode	Remarks
A4	Interim review meeting 2 of factory application	 To reflect on and exchange experience with supporting the implementation process and dealing with related challenges To compile of results and improved KPIs To document results in form of case studies / business cases 	1/2 day (Septemb er 2021)	Virtual/ blended Or face- to-face	Factory progress reports

Step	Title	Purpose	Duration	Mode	Remarks
A5	Factory Level Application (Training)	 To finalise and review progress of implementation To plan follow-up and further implementation To document results in form of business cases, case studies 	Oct 2021 - December 2021	On-site On-site	Support provided through on and off-site coaching and mentoring support from master trainers Additional short-term expert support for guidance on technical issues

Step	Title	Purpose	Duration	Mode	Remarks
Т8	Closing workshop	 To present and exchange results of highlights of factory improvement To reflect on overall engagement process To plan next steps To familiarize with next steps for pursuing accreditation as ZDHC trainers 	1 day 13 January 2 022	Virtual/ blended Or face- to-face	

Question and answers



What is atingi?

atingi means "to succeed" in Esperanto and is the **free-of-charge** digital learning platform which can be accessed from any smartphone or desktop.

atingi aims to serve learners in South & East Asia, Sub-Saharan Africa, the MENA region and South America.

Sponsored by the **BMZ** & developed by the German Society for **International Cooperation and Development (GIZ)** in cooperation with Smart Africa and the African Union.









Our offline solutions: atingi in a box!



A Raspberry-Pi based microserver solution; creates a local wifi making the LMS and its content accessible from any browser-enabled device (tablet, desktop, smartphone) with minimal synchronization with the cloud required (e.g. once a month).



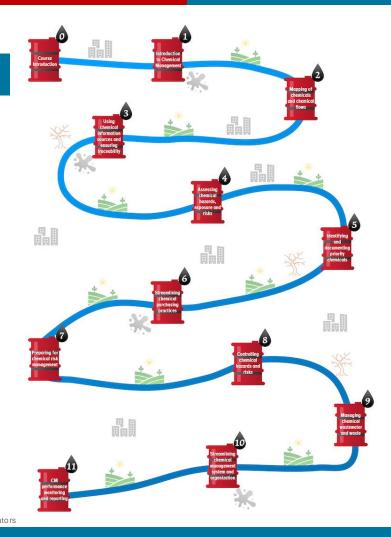
atingi in your pocket!

Our mobile Android & iOS app works on smartphones and tablets. The app also enables offline access to learning contents!



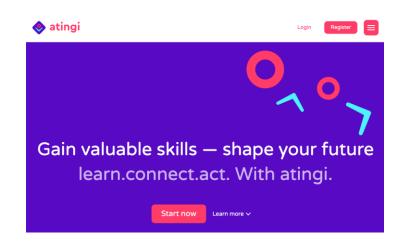


- 11 modules with 2 to 4 learning units each
- Each learning unit contains
 - A self-directed presentation with voiceover and notes
 - A **self-test quiz** with instant feedback
 - Links, literature and references for further reading
- Additionally, every module offers at least one casestudy or broader assignment
 - Can be used as part of a blended learning course with feedback from a remote trainer
 - Or as part of a training program as preparation or debriefing



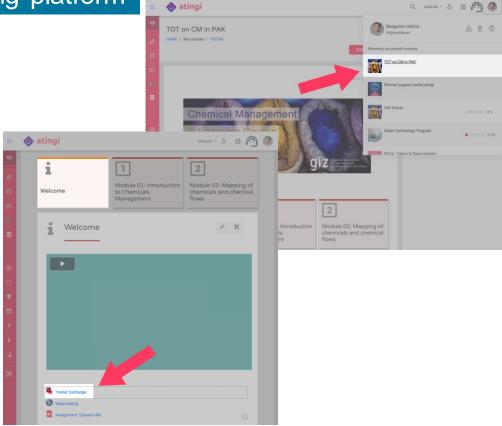
Platform and courses

- All learning units will be hosted on the giz learning platform atingi
- Interested parties can self-register on the platform and enroll in the offered courses by writing the trainers
- Two courses will be offered
 - A self-directed learning course which can be accomplished on the learner's own pace
 - 2. A **blended learning course** which uses case-studies, assignments and remote trainers to create a feedback loop between learners and trainers (restrictions apply)
- All learning material is modular in nature and can also be used to create a tailor-made course for a specific program.
 - Please contact Benjamin H\u00f6hne (\u00bdbh@evoltas.de) for further information



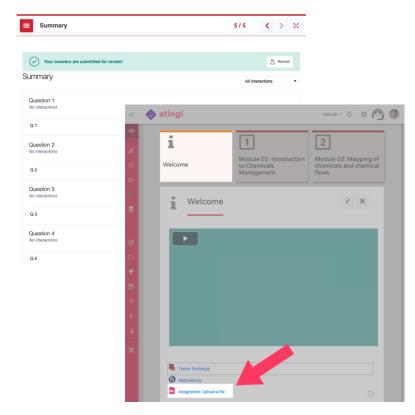
Exercise: Post a welcome message

- 1. Please go to https://atingi.org and login to your account.
- The go to the CM-Trainer course found by clicking on your profile on the top right
- After you have navigated to the course, find the "Trainer Exchange Forum" in the "Welcome" section and write a welcome message in the forum.



Exercise: Get to know the material

- 1. Go to module 2, complete the **Quiz 2.2.** and **submit your answers**.
- 2. Go to **Learning Unit 9.2** and download the file "Presentation (Download version)"
- 3. Go to the "Welcome" section and upload the file you just downloaded as a submission in "Assignment: Upload a file"



IV. Course materials and references

Course materials and references used

Training references

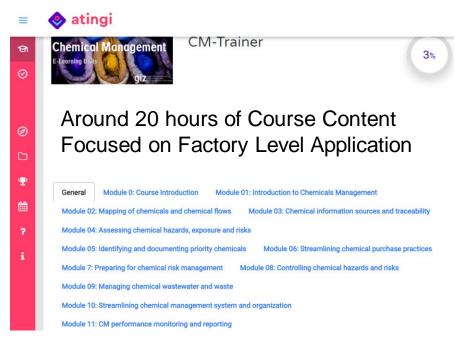
- REMC Toolkit (including REMC Company Guide, REMC Trainer handbook, DSHC training materials) www.sia-toolbox.net/solution/resource-efficient-managementchemicals-textile-and-leather-sector-companies
- Chemical management self-learning programme on ating platform
- ZDHC reference materials
- SAC Higg FEM 2.0

Instruments

- GIZ atingi learning platform
- Miro board

Course materials and references used

CM self-learning programme



Standardised module and learning unit descriptions

- Description
- Module content
- earning materials
- Duration
- Factory application
- Link to additional learning materials



Module	Title	Details
	Navigating the learning platform	
Module 1:	Introduction to chemical management	Overall framework and context as well as business case of chemical management
Module 2:	Mapping of chemicals and chemical flows	LU2.1 Using eco-mapping and flow-charts LU2.2 Preparing a chemical inventory
Module 3	Using chemical information sources and ensuring traceability	LU3.1 Using safety data sheets and labels LU3.2 Tracking chemicals
Module 4	Assessing chemical hazards, exposure and risks	LU4.1 Carrying out hazard assessment LU4.2 Understanding exposure and effects LU4.3 Assessing chemical risks
Module 5	Identifying and documenting priority chemicals	LU5.1 Identifying priority chemicals LU5.2 Looking into VOC in footwear manufacture

Module	Title	Details
Module 6:	Streamlining chemical purchase practices	Purchase policy; chemical supplier selection/deselection
Module 7:	Preparing for chemical risk management	Root-cause analysis, action planning
Module 8:	Controlling chemical hazards and risks	LU8.1 Referring to control hierarchy and selecting engineering controls + LU8.1.1 Controlling VOC LU8.2 Selecting and using personal protection LU8.3 Ensuring safe storage and transport LU8.4 Preparing for chemical emergencies
Module 9	Managing chemical wastewater and waste	LU9.1 Managing chemical waste LU9.2 Managing waste water and sludge LU9.3 Assessing load factor
Module 10	Streamlining chemical management system and organization	LU10.1 Establishing a chemical management organisation LU10.2 Creating awareness and conducting CM training
Module 11	Monitoring and reporting chemical management performance	LU11.1 Approach to integrating CM into management system LU11.2 Monitoring and reporting CM performance

Standardised module and learning unit descriptions

- Description
- Module content
- Learning materials
- Duration
- Factory application
- Link to additional training materias


Module 3: Using chemical information sources and ensuring traceability				
Description	Module content	Learning materials		
Learning Units 3.1.1 and 3.1.2. provide guidance on how to employ safety data sheets and container labeling as two different sources of chemical information. These learning units explain the key types of information which can be retrieved. Furthermore, the corresponding requirements are outlined in accord with the Globally Harmonized Systems of Classification and Labelling of Chemicals (GHS). Learning Unit 3.2 outlines the concept of traceability in the context of chemical management and explains the basic requirements as per ZDHC and Higg FEM.	Learning Unit 3.1.1 Content and structure of safety data sheets Requirements as per GHS Learning Unit 3.1.2 Overview of hazard pictograms Concept and system of hazard statements Content and format requirements of container labels as per GHS Learning Unit 3.2 Concept of chemical traceability Requirements as per ZDHC and Higg FEM	Learning Unit 3.1.1 Presentation of LU 3.1.1 with 32 slides and 14 pages of voiceover (30 min.) Quiz 3.1.1 (5 min.) Assignment 3.1.2 (30 min.) Learning Unit 3.1.2 Presentation of LU 3.1.2 with 18 slides and 7 pages of voiceover (15 min.) Quiz 3.1.2 (5 min.) Assignment 3.1.2 (30 min.) Learning Unit 3.2 Presentation with 18 slides and 7 pages of voiceover (15 min.) Quiz 3.2 (5 min.)		

Duration	Recommended factory-level applications	Link to additional reference/training materials
Total time required: 135 min. Learning Unit 3.1.1: 65 min. Learning Unit 3.1.2: 50 min. Learning Unit 3.2: 20 min.	Verify availability and quality of safety data sheets (i.e. GHS conformance). Verify availability and quality of container labels (i.e. GHS conformance). Learning Unit 3.2 Check and update current internal chemical	REMC Trainer guideline Learning Units 3.1.1 and 3.1.2 LU 1300, SP 1302 Learning Unit 3.2 not available DSHC
	traceability practices.	Module 3 – Information management of chemicals

Standardised module and learning unit descriptions

- Description
- Module content
- Learning materials
- Duration
- Factory application
- Link to GIZ REMC materials









Standardised module and learning unit descriptions


- Description
- Module content
- Learning materials
- Duration
- Factory application
- Link to GIZ REMC materials






Standardised module and learning unit descriptions

- Description
- Module content
- · Learning materials
- Duration
- Factory application
- Link to GIZ REMC materials





Standardised module and learning unit descriptions

- Description
- Module content
- Learning materials
- Duration
- Factory application
- Link to GIZ REMC materials

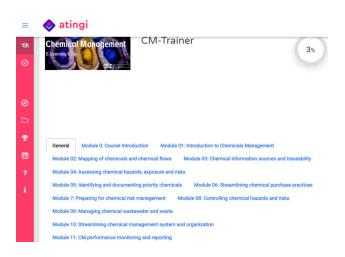


Course materials and references used

ZDHC References

www.roadmaptozero.com

- 1. The ZDHC Manufacturing Restricted Substances List
- 2. Performance InCheck Guidelines
- 3. ZDHC Chemical Management System Framework Guidance
- 4. ZDHC Technical Industry Guide (TIG)
- 5. Chemical Inventory List
- ZDHC Wastewater Guidelines



Let finalise your enrollment into the chemical management course!

Where can you get further support

V. Course logistics

Course logistics

Logistical arrangements (e.g. Travel)

- 1. The complete training program is free of any charge
- 2. To move to next session satisfactory completion of initial step is required
- 3. During the course the technical support and coaching from Adelphi will be available to all the Multipliers
- 4. Factory level application is the critical part of the course and only travel cost will be reimbursed to multipliers for their field day activities during factory application
- 5. Expert will be available during the field visits to provide technical support in factory application

Contact Points During the Course



Asghar Majeed
Advisor
Business Development

muhammad.majeed@giz.de



Arjmand QayyumLong Term Expert GIZ FABRIC

aqamjad@espire.com.pk







https://www.facebook.com/gizprofile/

VI. Next steps

Next steps

#	Activity	Deadline
1	Complete atingi registration	22.06.2021
2	Review REMC company toolkit	30.06.2021
3	Complete CM self-learning programme part 1	06.07.2021
4	Join session T3	07.07.2021
5	Complete CM self-learning programme part 1	15.07.2021

Question and answers



